700 FLOOR BOX




Square, Standard Assembly, Trimless - Stainless Steel/Brass

Classic · With CD logo · Solid-cast handle & flap · Made-to-order · Discreet

HD

- · Robust hinged lid made of brass or stainless steel
- Fully-flush lid with made to order lid recess. Recess depths of 3mm-30mm to match exact final floor depth and adhesive required and ensure perfectly-level final floor
- Solid-cast handle and flap with discreet CD logo (1 outlet flap as standard)
- Trimless lid-frame as standard. Trim flange available as Option
- Special finishes: antique bronze, jordan bronze, antique brass, powder-coated to RAL colour of choice, mirrored
- · Extra strength lid and flat lid available as Options



Stainless steel

FLOOR BOX

- Square. Rectangular and Round also available as standard
- 3 sizes of floor box ranging from 150x150mm to 300x300mm, each with 3 standard-depth base box options. Bespoke shapes & sizes possible
- 1-3 compartments per floor box, matched to number of outlet plates
- Large choice of outlet plate configurations. Floor boxes can fit between 1-3 outlet plates
- IP65/when not in use (300x300mm floor box with 85mm and 120mm base boxes only) available as Option



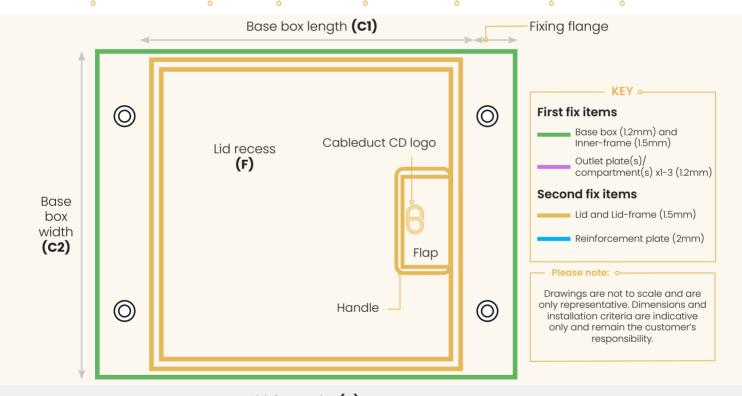
Brass

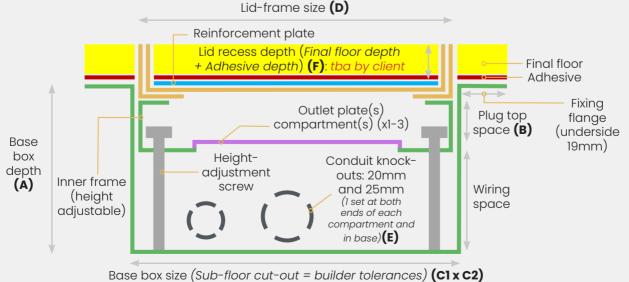
BASE BOX

- · Height adjustable inner frame gives perfect on-site levelling
- 3 standard base box depths of 65mm, 85mm and 120mm
- Fixed plug-top space of 28mm to 68mm, depending on base box depth
- Wiring space varies depending on base box depth and plug-top space required
- · Robust base box made of galvanised steel
- Interfaces with most cable feed types (only 2 and 3 compartment floor boxes integrate via spigot with in screed trunking)
- Install base box before final floor fitted as standard. Retrofit base box available as Option if floor box installed after final floor or if poured finish (i.e. polished screed or poured terrazzo)



Product Name	No. of compartments/outlet plates	Base box depth (mm)	Plug top space - max (fixed) (mm)	Base box size (mm)	Lid-Frame size (mm)	Feed type	Recess: Min-Max (mm)
		Α	В	C1 x C2	D	E	F
SBOX-7S6	1	65	28	160x160	150x150	Conduit	10-30
SBOX-7S8	1	85	28	160x160	150x150		3-30
SBOX-7S2	1	120	68	160x160	150x150		3-30
SBOX-7M6	2	65	28	210x210	200x200	Conduit / Trunking - In	10-30
SBOX-7M8	2	85	28	210x210	200x200		3-30
SBOX-7M2	2	120	68	210x210	200x200		3-30
SBOX-706	3	65	28	310x310	300x300		10-30
SBOX-708	3	85	28	310x310	300x300	screed	3-30
SBOX-702	3	120	68	310x310	300x300		3-30





Most popular

KEY of shallower 65mm base boxes (side-wired)

85+ for deeper 85mm and 120mm base boxes

85+(65) for deeper 85mm and 120mm base boxes but can work with 65mm base boxes depending on module

3c for 3 compartment boxes only

Outlet plates (3c=212x87mm; 2c=161x75mm)	Ref.	Outlet plates (3c=212x87mm; 2c=161x75mm)	Ref.
2x Euromod 50x50 module 85+(65)	559; 7RO59	4x LJ6C cut outs (22.4x36.4mm) 85+(65)	591; 7RO91
2x 5A unswitched	576; 7RO76	2x 13A switched 85+, 65+	554; 7RO54
2x 13A switched with 2x USB-A 85+	554- 2USB; 7RO54- 2USB	2x 13A switched 1x USB-A & 1x USB-C 85+	554- USBAC; 7RO54- USBAC
2x 13A with latching RCD 85+	561; 7RO61	lx Twin 13A switched & 1x Single 5A 85+, 65+, 3c	577
2x 13A switched with 1x 5A socket & 2x USB-A sockets 85+, 3c	577- 2USB	Bespoke plates available	

Other options

Outlet plates (3c=212x87mm; 2c=161x75mm)		Ref.	Outlet plates (3c=212x87mm; 2c=161x75mm)	Ref.
	Blank Plate double	501; 7RO01	2v 13A upswitched	573; 7RO55
4.7.	3x 13A switched 85+, 65+, 3c	588	3x 13A unswitched 85+, 65+, 3c	590
1	1x 13A switched & 1x euromod 50x50 module 85+,65+	578; 7RO78	1x single 13A switched and 1x 1 gang aperture 3c	575
	Plate to accept 1x US Decora duplex panel mount 85+	571; 7RO71	1x standard 2 gang aperture 3c	586
	1x dished 2 gang aperture 85+, 3c	586D	2x standard 1 gang apertures 3c	558
	2x standard 1 gang apertures - dished 85+, 3c	558D	3x Euromod 50x50 module 85+(65), 3c	559-S
EE	4x LJ6C cut outs angled plates 85+, 3c	593	6x LJ6C cut outs (22.4x36.4mm) 85+(65), 3c	591-S
		5 6	}	

OUTLET PLATE CONFIGURATIONS FOR POWER & DATA: Single socket

Most popular

KEY °

65+ for shallower 65mm base boxes (side-wired)

85+ for deeper 85mm and 120mm base boxes

85+(65) for deeper 85mm and 120mm base boxes but can work with 65mm base boxes depending on module

Outlet plates (95x87mm)	Ref.	Outlet plates (95x87mm)	Ref.	
lx 13A switched 85+, 65+	7RS-75W	1x Euromod 50x50 module 85+(65)	7RS-59	
lx 13A switched with USB-A 85+	7RS-75USB	2x LJ6C cut outs (22.4x36.4mm) 85+(65)	7RS-91	
lx 5A unswitched	7RS-5AMP			

Other options

A	
રા	
	BA BRJ

SHAPE



Rectangular (as standard)



Round (as standard)



Bespoke

FINISH

Standard finishes



Brass-Satin




Stainless Steel-Satin


Special finishes




Antique Bronze lacquer finish




Jordan Bronze lacquer finish



Antique Brass lacquer finish



Powdercoat finish to most RAL colours, including: Bronze, Black



Mirror polished stainless steel



Mirror polished brass

OPTIONS



Lock



Mousehole cable exit



Flat lid (metal top; no recess)



Extra strength lid



Retrofit (Rectangular shown)



Trim Flange



Spigot for in screed trunking (Rectangular shown)



IP65 when not in use (300x300mm only)